

A FRESH NEW LOOK FOR YOUR ELEVATOR CAR

Kone ReFresh™

IN JUST A FEW DAYS YOUR ELEVATOR COULD HAVE A WHOLE NEW LOOK.

KONE ReFresh[™] is a quick and easy way to upgrade the appearance of your elevator. This elevator car modernization solution has been developed to integrate smoothly with existing installations. In most cases, a new elevator car can be installed in a day or two.

Creating the perfect elevator	3
Wall materials	4
Front wall materials	4
Floor materials	4
Signalization	5
Design signalization	6
Standard Mirrors	7
Ceilings	7
Handrails	7
Skirting	7
Tenant directories and media screens	7



The design possibilities are almost unlimited

You can mix and match the materials and components in any way you like to create millions of possible combinations.

Safe and accessible

KONE ReFresh elevator car interiors comply with all EU safety and accessibility standards. For additional peace of mind for passengers, they can also be equipped with the KONE VoiceLink[™], which provides two-way voice communication between the elevator car and a KONE Customer Care Center[™].

Fast installation

KONE technicians have modernized thousands of elevators. They will protect walls and floors to make sure no damage is done to the building during the project. They provide safe routes for residents and keep them informed about the progress of the project. And they ensure that the project is completed on budget and on time.

KONE ReFresh elevator modernization solution	
Max. speed	1.6 m/s
Load	180–1,000 kg
Max. floor area	2.4 m ²
Door opening width	600 - 1200 mm
Car width	650 - 1200 mm
Car depth	650 - 2100 mm
Car height	up to 2180 mm

CREATING THE PERFECT ELEVATOR

When it comes to creating a consistent look and feel throughout your building, elevators play a key role. By freely combining KONE's flexible and versatile selection of materials and accessories, you can create an elevator interior that matches your building's design perfectly.

The most flexible and versatile offering

The wide variety of materials and accessories in the KONE Design Colletion can be mixed and matched and used in all KONE elevator modernization products. Using the KONE CarDesigner online tool, you can try out different combinations of components and see how they look. Visit your local KONE site and trv it!

The most innovative materials

The unique textured, patterned, and 3D-effect wall materials with novel lighting solutions create a stunning visual effect.

Award-winning design

KONE 's elevator design concept and signalization have both been awarded the prestigious Good Design and red dot awards. KONE is the first elevator company in the world to have received these awards.



winner 2012



Choose your wall, floor, and door materials

1

2

3

Redefine the elevator user experience, bring your vision to life, and inspire users with our new car interior designs, functional and durable materials, direct and indirect lighting, new infotainment features, and new modular signalization.


Select your ceiling design

KONE offers a wide range of different ceiling designs, equipped with modern and innovative lighting solutions that help create just the right atmosphere inside the elevator. Our ceilings are designed to give the best possible lighting quality while avoiding glare, ensuring every elevator trip is a pleasant and safe one. KONE's lighting solutions are also energy efficient - our LED lights use 80% less energy than traditional halogen lights.

Choose your accessories

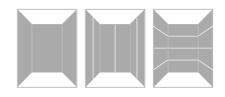
Our accessories are designed to increase convenience for passengers, and include options such as handrails, seats, car operating panels, information screens, and tenant directories. KONE accessories have been designed to meet the specific requirements of different users and building types. For example, we offer special graphics designed for car operating panels in senior housing and children's hospitals, as well as customizable solutions for office, hotel, and retail environments.

Whatever type of building you're developing, we have a solution to fit your design, budget, and building-use requirements.



MIX AND MATCH

WALL MATERIALS



TEXTURED STAINLESS STEEL



COATED STEEL



Asturias Satin

BRUSHED


STAINLESS STEEL

STANDARD LAMINATE




FRONT WALL MATERIALS

TEXTURED STAINLESS STEEL



PAINTED STEEL









Asturias Satin

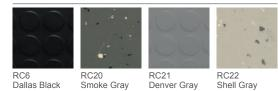


R30 Nordic Gray



FLOORS

RUBBER



STONE



Chalk White Grainy Sand Diorite Black

VINYL



Flakey Gray

LOCAL FLOORING



Raw surface for local finishing

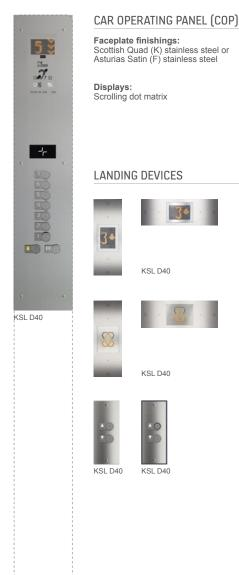


Raw surface for local finishing

KSS 140

FLUSH-MOUNTED VANDAL-RESISTANT SIGNALIZATION

Available with vertical paneling only EN 81-71 Cat. 1 compliant



KSS 280

SURFACE/FLUSH-MOUNTED SIGNALIZATION



~

2022

V

KSL D40

KSS 670

FLUSH-MOUNTED SIGNALIZATION



KONE DESIGN SIGNALIZATION

FACEPLATE ALTERNATIVES FOR KSS D-SERIES SIGNALIZATION (KSC D20, KSC D50, AND KSC D60)

The D-series signalization is available in these KONE Design Signalization alternatives, in stainless steel and with unique designs. These are KONE Design Signalization examples of the KSC D20 partial-height COP. Partial-height COP (Width 200 mm, height 1300 mm)

GOOD DESIGN

SOLID COLORS



PATTERNED COLORS



KSS D-SERIES SIGNALIZATION

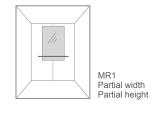


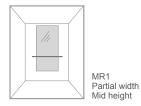
STANDARD MIRRORS

SIZES AND POSITIONING

Mirrors can be located on the rear and side walls of the elevator car. Mirror and handrail dimensions are determined by the wall width. Please consult your KONE sales representative for details.







CEILINGS



Type: CL80 Finishs: Asturias Satin (F) Cloud White (P50) Lighting: KONE Eco spotlights, round



Type: CL88 Finish: Asturias Satin (F) Cloud White (P50) Lighting: LED spotlights, round



Type: CL94 Finis: Asturias Satin (F) Cloud White (P50) Lighting: T5 fluorescent tubes Note: EN81-71 Cat. 1 compliant version available



Type: CL95 Finish: Asturias Satin (F) Center panels: Cloud White (P50) painted steel Lighting: T5 fluorescent tubes

ACCESSORIES

HANDRAILS





HR71** Round Light Wood with brushed stainless steel fixings (WLF)



F Brushed stainless steel

* Also available as a continuous handrail

SKIRTING



F Asturias Satin

TENANT DIRECTORIES AND MEDIA SCREENS

TENANT DIRECTORIES



Materials: Brushed stainless steel base Tempered glass door Brushed or polished aluminum

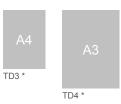
KONE MEDIASCREENS



15" LCD display Surface mounted The tenant directory is completely customizable and can be easily updated according to your needs.

Directories can be installed either vertically or horizontally.

Sizes:



MediaScreens take the pain out of communicating with tenants and other users of buildings. The screens are installed on the elevator wall and come with the online KONE Information 300 service, a powerful and easyto-use solution for sharing and scheduling content. Please ask your KONE representative for further details.

HR71** Round Dark Wood with brushed stainless steel fixings (WDF)

Round, bent ends EN 81-71 Cat. 1 compliant

Brushed stainless steel (F)

Finishings:

stainless steel fi: (WDF) KONE provides innovative and eco-efficient solutions for elevators, escalators, automatic building doors and the systems that integrate them with today's intelligent buildings.

We support our customers every step of the way; from design, manufacturing and installation to maintenance and modernization. KONE is a global leader in helping our customers manage the smooth flow of people and goods throughout their buildings.

Our commitment to customers is present in all KONE solutions. This makes us a reliable partner throughout the life cycle of the building. We challenge the conventional wisdom of the industry. We are fast, flexible, and we have a well-deserved reputation as a technology leader, with such innovations as KONE MonoSpace[®] DX, KONE NanoSpace[™] and KONE UltraRope[®].

KONE employs close to 57,000 dedicated experts to serve you globally and locally.

KONE CORPORATION

Corporate offices Keilasatama 3 P.O. Box 7 FI-02151 Espoo Finland Tel. +358 (0)204 751

www.kone.com

This publication is for general informational purposes only and we reserve the right at any time to alter the product design and specifications. No statement this publication contains shall be construed as a warranty or condition, express or implied, as to any product, its fitness for any particular purpose, merchantability, quality or representation of the terms of any purchase agreement. Minor differences between printed and actual colors may exist. KONE MonoSpace® DX, KONE EcoDisc®, KONE Care® and People Flow® are registered trademarks of KONE Corporation. Copyright © 2019 KONE Corporation.