

KONE SIGNALIZATION

CAR OPERATING PANEL (COP)



Swing COP



Glass top panel



Steel top panel

*ACS reader panel is optional

KDS 330 DISPLAYS



5.7 inch STN LCD 9 inch STN LCD





White, red

TFT LCD DISPLAYS

Only available for Swing COP



10.4 inch TFT LCD vertical



10.4 inch TFT LCD horizontal



12.1 inch TFT LCD vertical



12.1 inch TFT LCD horizontal

LANGUAGE

- English
- Simplified Chinese
- Traditional Chinese
- Key switches are also available
- COP faceplate is flush mounted

BUTTONS



Flush mounted, collar finishing silver



Surface mounted, collar finishing silver brushed stainless steel









Other button options available for various code requirements

BRAILLE AVAILABLE AS AN OPTION





Surface mounted, Flush mounted. mirror polished brushed



mirror polished

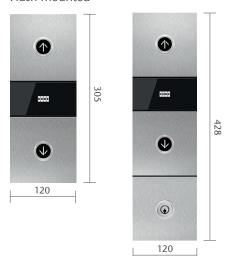


Flush mounted, Surface mounted, brushed

LANDING DEVICES

LANDING CALL STATION (LCS)

Flush mounted







Surface mounted Thickness 21 mm





LOCK MODULE Surface mounted Thickness 21 mm



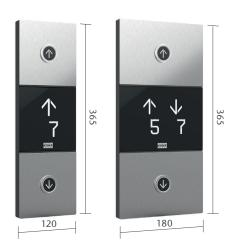
LANDING CALL STATION WITH INDICATOR (LCI)

Flush mounted





Surface mounted Thickness 21 mm



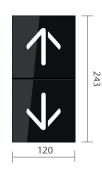
HALL INDICATOR (HI)

Flush mounted



HALL LANTERN (HL)

Flush mounted





COP AND LANDING DEVICE FACEPLATE FINISHING



Copper satin stainless steel



Copper mirror stainless steel*



Silver brushed stainless steel



Silver mirror polished stainless steel



Indirect silver stainless steel



Dark gray brushed stainless steel



Black mirror stainless steel*



Golden brushed stainless steel*



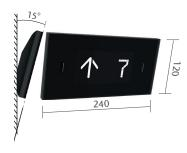
Golden mirror polished stainless steel*

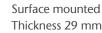



Indirect golden stainless steel*

* Available for swing COP only

Surface mounted Thickness 33 mm







DISPLAY TYPE/COLOR

- Segmented LCD: White
- Dot-matrix: White, red

LANGUAGE

- English
- Simplified Chinese
- Traditional Chinese

NOTE: LCD displays have icons, language options are for dot matrix

KONE Corporation

www.kone.com